KING®

TECHNICAL DATA

STANDARD RESPONSE **DRY PENDENT STANDARD ORIFICE SPRINKLERS**

The Viking Corporation, 210 N Industrial Park Drive, Hastings MI 49058 Telephone: 269-945-9501 Technical Services: 877-384-5464 Fax: 269-818-1680 Email: techsvcs@vikingcorp.com

1. DESCRIPTION

Viking Standard Response Dry Pendent Sprinklers are thermosensitive spray sprinklers suitable for use in areas subject to freezing. The sprinklers are designed for dry systems and preaction systems where it is necessary to prevent water or condensation from entering the drop nipple before sprinkler operation. They may also be installed in spaces subject to freezing and supplied from a wet system in an adjacent heated area. Viking Standard Response Dry Pendent Sprinklers are available in various finishes and temperature ratings to meet design requirements.

The special Polyester and Electroless Nickel PTFE (ENT) coatings have been investigated for installation in corrosive atmospheres and are listed/approved as corrosion resistant as indicated in the approval charts. (Note: FM Global has no approval classification for Polyester coatings as corrosion resistant.)

NOTE: When installed in some corrosive environments, the Polyester finish may change color. This natural discoloration over time is not in itself an indication of corrosion and should not be treated as such. All sprinklers installed in corrosive environments should be replaced or tested as described in NFPA 25 on a more frequent basis.

2. LISTINGS AND APPROVALS

- cULus Listed: Category VNIV
 - FM Approved: Classes 2013 and 2015
 - NYC Approved: MEA 89-92-E, Volume 37
 - LPCB Approved: Ref. No. 096e/06
- CE Certified: Standard EN 12259-1, EC-certificate of conformity 0832-CPD-2001 CE
 - MED Certified: Standard EN 12259-1, EC-certificate of conformity 0832-MED-1003

NOTE: Other International approval certificates are available upon request.

Refer to Approval Chart 1 and Design Criteria on page 101d for cULus Listing requirements, and refer to Approval Chart 2 and Design Criteria on page 101f for FM Approval requirements that must be followed.

3. TECHNICAL DATA

Specifications:

 \odot

Available since 1991. Minimum Operating Pressure: 7 psi (0.5 bar)* Maximum Working Pressure: 175 psi (12 bar). Factory tested pneumatically to 100 psi (6.89 bar) Thread size: 1" NPT or 25 mm BSP Nominal K-Factor: 5.6 U.S. (80.6 metric**) for all listed and approved lengths. Glass-bulb fluid temperature rated to -65 °F (-55 °C)

* cULus Listing, FM Approval, and NFPA 13 installs require a minimum of 7 psi (0.5 bar). The minimum operating pressure for LPCB and CE Approvals ONLY is 5 psi (0.35 bar).

**Metric K-factor measurement shown is when pressure is measured in bar. When pressure is measured in kPa, divide the metric K-factor shown by 10.0.

Material Standards:

Frame Casting: Brass UNS-C84400 Deflector: Brass UNS-C26000 Bulb: Glass, nominal 5 mm diameter Belleville Spring Sealing Assembly: Nickel Alloy, coated on both sides with PTFE Tape Compression Screw: Brass UNS-C36000 Pip Cap: Brass UNS-C31400 or UNS-C31600 Pip Cap Adapter: Brass UNS-C36000 Seat (for Sprinklers VK151, VK155, and VK159 only): Copper UNS-C21000 Orifice: Copper UNS-C22000 or UNS-C11000 (Copper UNS-C21000 for Sprinklers VK151, VK155, and VK159)

Viking Technical Data may be found on The Viking Corporation's Web site at http://www.vikinggroupinc.com. The Web site may include a more recent edition of this Technical Data Page.



Replaces page 101a-q, dated July 17, 2013. (Removed Seal Part Number.)

NIKING®

TECHNICAL DATA

STANDARD RESPONSE DRY PENDENT STANDARD ORIFICE SPRINKLERS

The Viking Corporation, 210 N Industrial Park Drive, Hastings MI 49058 Telephone: 269-945-9501 Technical Services: 877-384-5464 Fax: 269-818-1680 Email: techsvcs@vikingcorp.com

Gasket (for Sprinklers VK151, VK155, and VK159 only): Buna-N Tube: ERW Hydraulic Steel Tube Barrel End and Threads (for Sprinklers VK150, VK154, and VK158): QM Brass Support (Internal): Stainless Steel UNS-S30400 Barrel: Steel Pipe UNS-G10260, Electrodeposited Epoxy Base finish Sleeve (for Adjustable Standard style only): Brass UNS-C26000 or UNS-C26800

Escutcheon Materials:

Adjustable Standard Dry Escutcheons: Brass UNS-C26000 or UNS-C26800

Recessed Dry Escutcheons: Cold Rolled Steel UNS-G10080

ENT Coated Adjustable and Recessed Escutcheons: Stainless Steel UNS-S30400

Ordering Information: (Also refer to the current Viking price list.)

- Order Standard Response Dry Pendent Sprinklers by first adding the appropriate suffix for the sprinkler finish, the appropriate suffix for the temperature rating, and then the suffix for the length ("A" dimension) to sprinkler base part number. Order in a specific length noted as the "A" dimension (see Figures 3 through 5). The "A" dimension is the distance from the face of the fitting (tee) to the desired finished surface of the ceiling.
- These sprinklers are listed and approved in lengths from 1-1/2" to 45-1/2" (38.1 to 1,156 mm) for the adjustable standard style, 3" to 47" (76.2 to 1,194 mm) for the plain barrel style, and 3-1/4" to 47-1/2" (82.5 to 1,207 mm) for the adjustable recessed style.
- Lengths exceeding the standard lengths are available, with no approvals, on a "made-to-order" basis: Recessed Dry Pendent up to 65-1/2" (1,664 mm). Adjustable Standard Dry Pendent up to 63-1/2" (1,613 mm). Plain Barrel Dry Pendent up to 65" (1,651

mm). Contact the manufacturer for more information.

Finish Suffix: Brass = A, Chrome = F, White Polyester = M-/W, and ENT = JN

Temperature Suffix (°F/°C): 155°/68° = B, 175°/79° = D, 200°/93° = E, 286°/141° = G

For example, sprinkler VK154 with 1" NPT Threads, a Chrome finish and a 155 °F/68 °C temperature rating, and "A" length of 10" = Part No. 07740UFB10.

Available Finishes And Temperature Ratings:

Refer to Table 1.

Accessories: (Also refer to the "Sprinkler Accessories" section of the Viking data book.)

Sprinkler Wrenches:

A. Standard Wrench: Part No. 07297W/B (available since 1991)

B. Wrench for recessed sprinklers: Part No. 07565W/B† (available since 1991) †A ½" ratchet is required (not available from Viking).

Sprinkler Guard: Chrome, with no listings or approvals, for installation on dry pendent sprinklers manufactured after May 1994 only (Part No. 08954). **Replacement Escutcheons:**

- A. Adjustable Standard Dry Escutcheon: Base Part No. 07741
- B. Recessed Dry Escutcheon Cup: Base Part No. 05459A

4. INSTALLATION

Refer to appropriate NFPA Installation Standards.

5. OPERATION

During fire conditions, the heat-sensitive liquid in the glass bulb expands, causing the glass to shatter, releasing the internal parts to open the waterway. Water flowing through the sprinkler orifice strikes the sprinkler deflector, forming a uniform spray pattern to extinguish or control the fire.

6. INSPECTIONS, TESTS AND MAINTENANCE

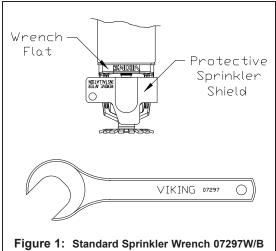
Refer to NFPA 25 for Inspection, Testing and Maintenance requirements.

7. AVAILABILITY

The Viking Standard Response Dry Pendent Sprinkler is available through a network of domestic and international distributors. See The Viking Corporation web site for the closest distributor or contact The Viking Corporation.

8. GUARANTEE

For details of warranty, refer to Viking's current list price schedule or contact Viking directly.



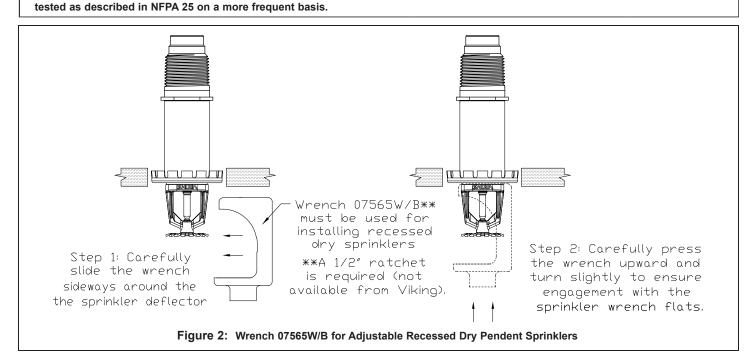


TECHNICAL DATA

STANDARD RESPONSE DRY PENDENT STANDARD ORIFICE SPRINKLERS

The Viking Corporation, 210 N Industrial Park Drive, Hastings MI 49058 Telephone: 269-945-9501 Technical Services: 877-384-5464 Fax: 269-818-1680 Email: techsvcs@vikingcorp.com

| TABLE 1: AVAILABLE SPRINKLER TEMPERATURE RATINGS AND FINISHES | | | | | | | | |
|---|--|---|------------|--|--|--|--|--|
| Sprinkler Temperature Classification | Sprinkler Nominal Temperature Rating ¹ | Maximum Ambient Ceiling Temperature ² | Bulb Color | | | | | |
| Ordinary | 155 °F (68 °C) | 100 °F (38 °C) | Red | | | | | |
| Intermediate | 175 °F (79 °C) 150 °F (65 °C) Yell | | | | | | | |
| Intermediate | Intermediate 200 °F (93 °C) 150 °F (65 °C) Green | | | | | | | |
| High | High 286 °F (141 °C) 225 °F (107 °C) Blue | | | | | | | |
| Corrosion-Resistant Coating ^{3,4} : White Polyester and ENT in all temperature ratings Footnotes The sprinkler temperature rating is stamped on the deflector | | | | | | | | |
| ¹ The sprinkler temperature rating is stamped on the deflector. ² Based on NFPA-13. Other limits may apply, depending on fire loading, sprinkler location, and other requirements of the Authority Having Jurisdiction. | | | | | | | | |
| Refer to specific installation standards. | | | | | | | | |
| ³ The corrosion-resistant Polyester and ENT coatings have passed the standard corrosion test required by the approving agencies indicated in the Approval Charts. These tests cannot and do not represent all possible corrosive environments. Note: These coatings are NOT cor- rosion proof. Prior to installation, verify through the end-user that the coatings are compatible with or suitable for the proposed environ- ment. Polyester and ENT coatings are applied to the exposed exterior surfaces only. Note that the spring is exposed on sprinklers with Polyester and ENT coatings. | | | | | | | | |
| ⁴ When installed in some corrosive environments, the Polyester finish may change color. This natural discoloration over time is not in itself an indication of corrosion and should not be treated as such. All sprinklers installed in corrosive environments should be replaced or | | | | | | | | |





TECHNICAL DATA

STANDARD RESPONSE DRY PENDENT STANDARD ORIFICE SPRINKLERS

The Viking Corporation, 210 N Industrial Park Drive, Hastings MI 49058 Telephone: 269-945-9501 Technical Services: 877-384-5464 Fax: 269-818-1680 Email: techsvcs@vikingcorp.com

| Approval Chart 1 (UL) | | | | | | | | | | | | | | |
|--|---|------------------------|-----|----------------------------------|---------------------|---------------------------|------|---|------------------|-----|-------|-----------------|----|----|
| Standard Response Standard Orifice Dry Pendent Sprinklers Maximum 175 PSI (12 bar) WWP | | | | | | | | | | | ible) | | | |
| Sprinkler Base SIN Part No.1 | Style | Thread Size | | Nominal K-Factor ² | | Order Length Increment | | Listings and Approvals ^₄ (Refer also to Design Criteria below.) | | | | | | |
| | | NPT | BSP | U.S. | metric ³ | Inches | mm | cULus⁵ | NYC ⁶ | VdS | LPCB | (ε ⁷ | ۵° | |
| 07740U | | | 1" | | 5.6 | | 1/2" | 12.7 | A1, A6 | A1 | | | | |
| 07854U | VK154 | Adjustable Standard | | 25 mm | | 80.6 | 1/2" | 12.7 | A1, A6 | | | | | |
| 09341 | VK155 | Standard | | 25 mm | | 80.6 | 1/2" | 12.7 | | | | A2 | A2 | A2 |
| 06530U | VK158 | Adivetable | 1" | | 5.6 | | 1/4" | 6.35 | B3, B7 | B3 | | | | |
| 07853U | VK150 | Adjustable Recessed | | 25 mm | | 80.6 | 1/4" | 6.35 | B3, B7 | | | | | |
| 09342 | VK159 | Recessed | | 25 mm | | 80.6 | 1/4" | 6.35 | | | | B3 | B3 | B3 |
| 07852U | VK150 | Disis | 1" | | 5.6 | | 1/2" | 12.7 | A4, A8 | A5 | | | | |
| 07855U | VK150 | Plain Barrel | | 25 mm | | 80.6 | 1/2" | 12.7 | A4, A8 | | | | | |
| 09343 | VK151 | Darrei | | 25 mm | | 80.6 | 1/2" | 12.7 | | | | A5 | A5 | A5 |
| Approved Finishes and "A" Dimensions Approved Temperature Ratings A - 155 °F (68 °C), 175 °F (79°C), 200 °F (93 °C), and 286 °F (141 °C) B - 155 °F (68 °C), 175 °F (79°C), and 200 °F (93 °C) B - 155 °F (68 °C), 175 °F (79°C), and 200 °F (93 °C) Chrome or White Polyester ⁹ , or Brass with "A" dimensions 3" to 47" (76.2 to 1,194 mm) Chrome or Brass with "A" dimensions 3" to 47" (76.2 mm to 1,194 mm) Chrome or Brass with "A" dimensions 3° to 47" (76.2 mm to 1,194 mm) Chrome or Brass with "A" dimensions 3° to 47" (76.2 mm to 1,194 mm) Chrome or Brass with "A" dimensions 3° to 47" (76.2 mm to 1,194 mm) Chrome or Brass with "A" dimensions 3° to 47" (76.2 mm to 1,194 mm) Chrome or Brass with "A" dimensions 3° to 47" (76.2 mm to 1,194 mm) Chrome or Brass with "A" dimensions 3° to 47" (76.2 mm to 1,194 mm) Chrome or Brass with "A" dimensions 3° to 47" (76.2 mm to 1,194 mm) Chrome or Brass with "A" dimensions 3° to 47" (76.2 mm to 1,194 mm) Chrome or Brass with "A" dimensions 3° to 47" (76.2 mm to 1,194 mm) Chrome or Brass with "A" dimensions 3° to 47" (76.2 mm to 1,194 mm) Chrome or Brass with "A" dimensions 3° to 47" (76.2 to 1,207 mm) B - ENT ⁹ with "A" dimensions 3° to 47" (76.2 to 1,194 mm) | | | | | | | | | | | | | | |
| | Footnotes ¹ Part number shown is the base part number. For complete part number, refer to current Viking price list schedule. ² K Factor applies for standard lengths ("A" Dimensions indicated above) | | | | | | | | | | | | | |

² K-Factor applies for standard lengths ("A" Dimensions indicated above).

³ Metric K-factor measurement shown is when pressure is measured in Bar. When pressure is measured in kPa, divide the metric K-factor shown by 10.0. ⁴ This chart shows the listings and approvals available at the time of printing. Other approvals may be in process. Check with the manufacturer for any additional approvals.

⁵ Listed by Underwriter's Laboratories for use in the U.S. and Canada.

- ⁶ Accepted for use, City of New York Department of Buildings, MEA 89-92-E, Vol. 37.
- Certified, Standard EN 12259-1, EC-certificate of conformity 0832-CPD-2001.
- MED Certified, Standard EN 12259-1, EC-certificate of conformity 0832-MED-1003.

⁹ cULus Listed as corrosion resistant.

DESIGN CRITERIA - UL

(Also refer to Approval Chart 1 above.)

NOTE: When using CPVC fittings with Viking dry sprinklers, use only new Nibco Model 5012-S-BI tees. When selecting other CPVC fittings, contact Viking Technical Services.

cULus Listing Requirements:

Standard Dry Pendent Sprinklers are cULus Listed as indicated in Approval Chart 1 for installation in accordance with the latest edition of NFPA 13 for standard spray pendent sprinklers.

- Designed for use in Light, Ordinary, and Extra Hazard occupancies.
- Protection areas and maximum spacing shall be in accordance with the tables provided in NFPA 13.
- Minimum spacing allowed is 6 ft. (1.8 m) unless baffles are installed in accordance with NFPA 13.
- · Locate no less than 4" (102 mm) from walls.
- · Maximum distance from walls shall be no more than one-half of the allowable distance between sprinklers. The distance shall be measured perpendicular to the wall.
- The sprinkler installation and obstruction rules contained in NFPA 13 for standard spray pendent sprinklers must be followed.

IMPORTANT: Always refer to Bulletin Form No. F_091699 - Care and Handling of Sprinklers. Also refer to page DRY1-3 for general care, installation, and maintenance information. Viking sprinklers are to be installed in accordance with the latest edition of Viking technical data, the appropriate standards of NFPA, LPCB, APSAD, VdS or other similar organizations, and also with the provisions of governmental codes, ordinances, and standards, whenever applicable.

February 26, 2014

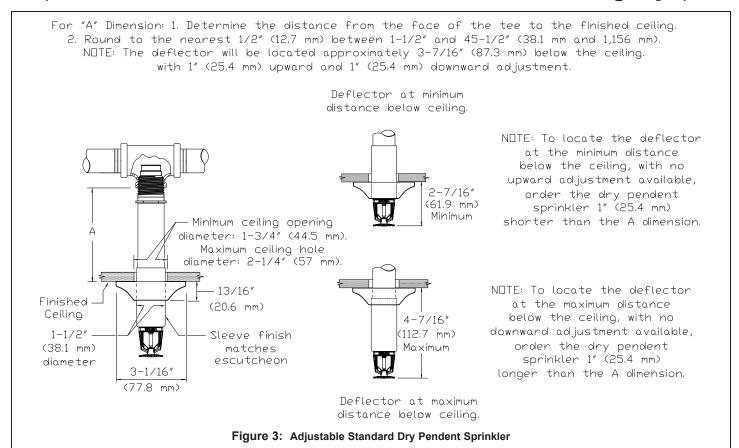
Sprinkler 101e

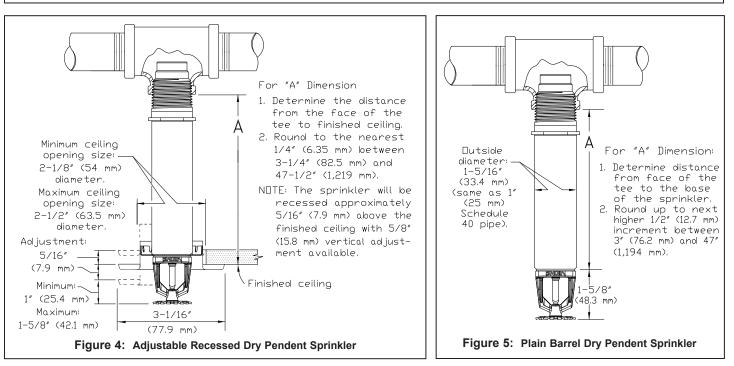


TECHNICAL DATA

STANDARD RESPONSE DRY PENDENT STANDARD ORIFICE SPRINKLERS

The Viking Corporation, 210 N Industrial Park Drive, Hastings MI 49058 Telephone: 269-945-9501 Technical Services: 877-384-5464 Fax: 269-818-1680 Email: techsvcs@vikingcorp.com







TECHNICAL DATA

STANDARD RESPONSE DRY PENDENT STANDARD ORIFICE SPRINKLERS

The Viking Corporation, 210 N Industrial Park Drive, Hastings MI 49058 Telephone: 269-945-9501 Technical Services: 877-384-5464 Fax: 269-818-1680 Email: techsvcs@vikingcorp.com

| Approval Chart 2 (FM) Standard Response Standard Orifice Dry Pendent Sprinklers Maximum 175 PSI (12 bar) WWP | | | | | | | | | | | |
|--|-----------------|------------------------|------------|------|--|------|---------------------|-----------|---------------|--|--|
| Sprinkler Base Part No. ¹ | SIN | Style | Threa | d Si | ze Nominal K-Factor ² | | Order Length | Increment | FM Approvals⁴ | | |
| | | | NPT | в | SP | U.S. | metric ³ | Inches | mm | (Refer also to Design Criteria below.) | |
| 07740U | VK154 | Adjustable | 1" | | | 5.6 | | 1/2" | 12.7 | A1 | |
| 07854U | VK 194 | Standard | 25 | | mm | | 80.6 | 1/2" | 12.7 | A1 | |
| 06530U | 1/// 50 | Adjustable Recessed | | | | 5.6 | | 1/4" | 6.35 | B2 | |
| 07853U | VK158 | | | | mm | | 80.6 | 1/4" | 6.35 | B2 | |
| 07852U | | Plain | 1" | | | 5.6 | | 1/2" | 12.7 | A3 | |
| 07855U | VK150 | Barrel | | 25 | mm | | 80.6 | 1/2" | 12.7 | A3 | |
| Approv A - 155 °F (68 °C) 286 °F (141 ° B - 155 °F (68 °C |), 175 °F C) | | F (93 °C), | | Approved Finishes and "A" Dimensions 1 - Brass, Chrome, White Polyester, or ENT ⁵ sprinkler with a Brass, Chrome, White Polyester, or ENT ⁵ Sleeve and Escutcheon with "A" dimensions 1-1/2" to 45-1/2" (38.1 to 1,156 mm) 2 - Brass, Chrome, White Polyester, or ENT ⁵ with "A" dimensions 3-1/4" to 47-1/2" (82.5 to 1,207 mm) 3 - Brass, Chrome, White Polyester, or ENT ⁵ with "A" dimensions 3" to 47" (76.2 to 1,194 mm) | | | | | | |
| Footnotes | | | | | | | | | | | |

¹ Part number shown is the base part number. For complete part number, refer to current Viking price list schedule.

² K-Factor applies for standard lengths ("A" Dimensions indicated above).

³ Metric K-factor measurement shown is when pressure is measured in Bar. When pressure is measured in kPa, divide the metric K-factor shown by 10.0.

⁴ This chart shows the FM Approvals available at the time of printing. Other approvals may be in process. Check with the manufacturer for any additional approvals.

⁵ FM Approved as corrosion resistant.

DESIGN CRITERIA - FM

(Also refer to Approval Chart 2 above.)

NOTE: When using CPVC fittings with Viking dry sprinklers, use only new Nibco Model 5012-S-BI tees. When selecting other CPVC fittings, contact Viking Technical Services.

FM Approval Requirements:

Standard Dry Pendent Sprinklers in the Approval Chart above are FM Approved as standard response **Non-storage** standard spray sprinklers as indicated in the FM Approval Guide. For specific application and installation requirements, reference the latest applicable FM Loss Prevention Data Sheets (including 2-0) and Technical Advisory Bulletins. FM Global Loss Prevention Data Sheets and Technical Advisory Bulletins contain guidelines relating to, but not limited to: minimum water supply requirements, hydraulic design, ceiling slope and obstructions, minimum and maximum allowable spacing, and deflector distance below the ceiling.

NOTE: The FM installation guidelines may differ from cULus and/or NFPA criteria.

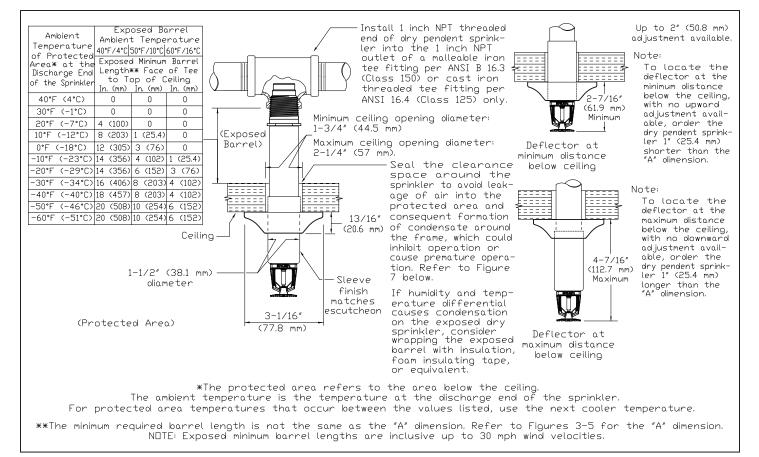
IMPORTANT: Always refer to Bulletin Form No. F_091699 - Care and Handling of Sprinklers. Also refer to page DRY1-3 for general care, installation, and maintenance information. Viking sprinklers are to be installed in accordance with the latest edition of Viking technical data, the appropriate standards of NFPA, FM Global, LPCB, APSAD, VdS or other similar organizations, and also with the provisions of governmental codes, ordinances, and standards, whenever applicable.

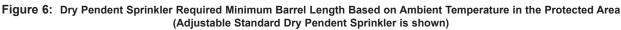
STANDARD RESPONSE

DRY PENDENT STANDARD ORIFICE SPRINKLERS

The Viking Corporation, 210 N Industrial Park Drive, Hastings MI 49058 Telephone: 269-945-9501 Technical Services: 877-384-5464 Fax: 269-818-1680 Email: techsvcs@vikingcorp.com

TECHNICAL DATA





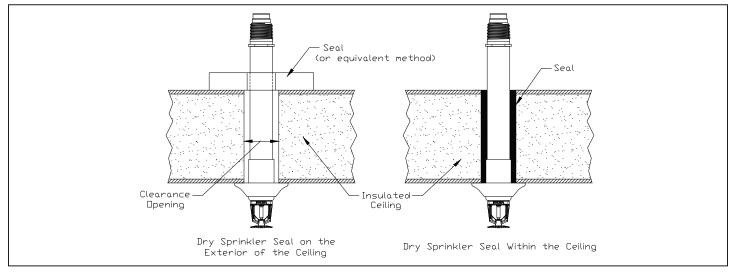
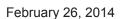


Figure 7: Dry Sprinkler Seal (Adjustable Standard Dry Pendent Sprinkler is Shown)



(ING